

## The Role of Transportation Statistics in Measuring the Supply Chain

Rolf R. Schmitt Cha-Chi Fan September 25, 2023

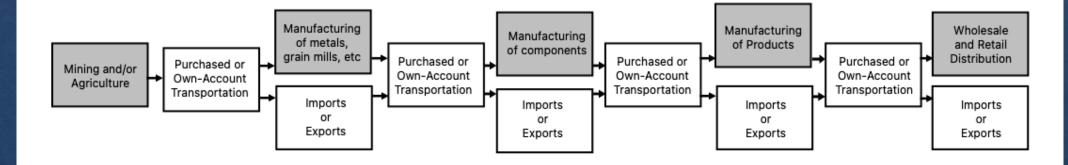


### The world of freight transportation

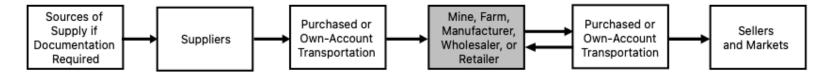
- COVID as a perfect storm
  - Consumer spending shifts from services to goods
  - Ability to deliver the goods reduced by workforce illness
- Bulk freight systems versus high-value high-velocity freight systems
  - Time versus costs
  - Transport costs as a share of value

## S **Transportatio** supply cha

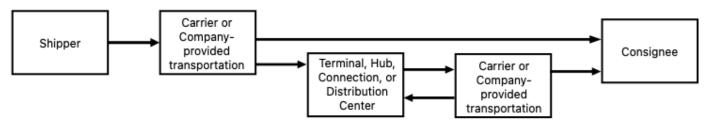
#### **National Economic Perspective**



#### **Company Perspective**



#### **Transportation Perspective**





## Sources of transportation data

- Commodity Flow Survey (<u>https://www.bts.gov/cfs</u>)
- Transborder Freight Statistics (<u>https://www.bts.gov/transborder</u>)
- Freight Analysis Framework (<a href="https://www.bts.gov/faf">https://www.bts.gov/faf</a>)
- Transportation Satellite Account (<a href="https://www.bts.gov/satellite-accounts">https://www.bts.gov/satellite-accounts</a>)





#### Data challenges

- Domestic transportation of US foreign trade
- Last mile delivery
- Capacity and throughput at ports and other transportation facilities
- Measuring cost and performance across diverse commodities
- Vulnerability and resilience
- Effects of autonomous transportation, electrification, and other new technology

### Parting thought

# Statistics shall save us from doing what we do in wrong places.

A. Lincoln, 1848

#### For further information

WWW.BTS.GOV

Rolf.Schmitt@dot.gov

ChaChi.Fan@dot.gov

